

Gebruiksaanwijzing DALI dimmer

860430/860440/860442













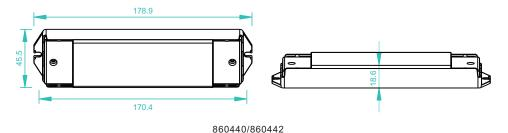
Algemeen

- Werkt met vrijwel alle DALI systemen
- Met de hand of automatisch DA DALI adressen instellen
- Geeft digitaal DALI adres
- Vier kanalen met hetzelfde adres

Specificaties

Art.Nr.	Input Voltage	Current	Output	Remarks
860430	12-36VDC	4x8A	4x(96-288)W	Constante spanning
860440	12-36VDC	4x350mA	4x(4.2-12.6)W	Constante stroom
860442	12-36VDC	4x700mA	4x(8.4-25.2)W	Constante stroom

Afmetingen



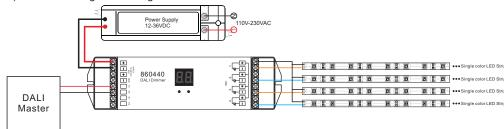
Omschrijving aansluitingen



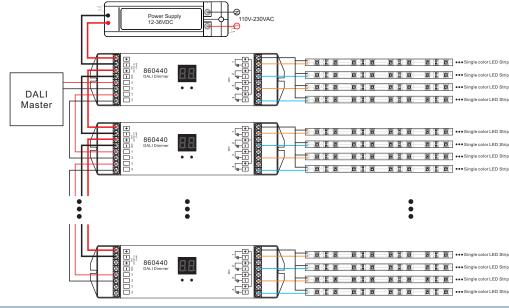
DALI addresses adjust button

Wiring diagram

1)Connection Diagram for Single Unit



2)Connection Diagram for Multiple Units



Operation

Setting DALI address

- a. Manual:Long press any button---digital address will flicker---short press button to set address we want---long press any button to confirm.
- b. DALI master setting: 860430 Series can also be setting address by all DALI master which possesses this function. The specific operation can refer to DALI master manual.
- c. Once an address is selected, all four channels address will be same. For example, if the decoder is addressed to 22 on the display then CH1 - 22, CH2 - 22, CH3 - 22, CH4 - 22.

Safety & Warnings

- 1) The product shall be installed and serviced by a qualified person.
- 2) IP20. Please avoid the sun and rain. When installed outdoors, please ensure it is mounted in a water proof enclosure.
- 3) Always be sure to mount this unit in an area with proper ventilation to avoid overheating.

- 4) Please check if the output voltage of any LED power supplies used comply with the working voltage of the product.
- 5) Never connect any cables while power is on and always assure correct connections to avoid short circuits before switching on.
- 6) Please ensure that the cable is secured tightly in the connector
- 7) For update information please consult your supplier.

Warranty Agreement

- 1) We provide lifelong technical assistance with this product:
- 3-year warranty. We print date on every products, for example :1125 means year 2011, week 25. The warranty is for free repair or replacement and covers manufacturing faults only.
- For faults beyond the 3-year warranty we reserve the right to charge for time and parts.
- 2) Limited Warrenty
- Any defects caused by wrong operation.
- Any damages caused by unauthorized removal, maintenance, modifying, incorrect connection and replacement of chips.
- Any damages due to transportation, vibration etc. after purchase.
- Any damages caused by earthquake, fire, lightning, pollution and abnormal voltage.
- Any damages caused by negligence, inappropriate storing at high temperatures and humidity or near harmful chemicals.
- Product has been updated
- 3) Repair or replacement as provided under this warranty is the exclusive remedy to the customer.